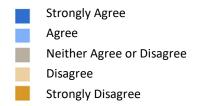
Disciple Maker Index SURVEY

Demographics

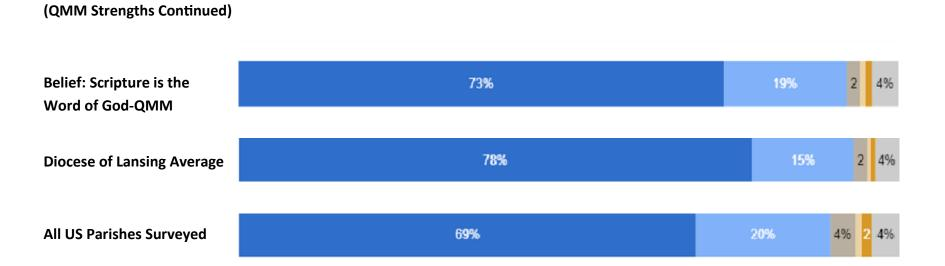
- 1010 Surveys Completed
- 996 Identified as Catholic (99%)
- 11 Identified as once Catholic but no longer (1%)
- 3 Identified as non-Catholic (<1%)
- 64% of respondents are female
- 77% are married
- 83 % do not have school age children
- Of parents with school age children: 61% choose Catholic Schools 21% choose Public Schools 13% choose Home School 5% choose based on child
- Age Segments

18-25 1% 26-35 4% 36-45 8% 46-55 11% 56-65 23% 66-75 29% Over 75 23%

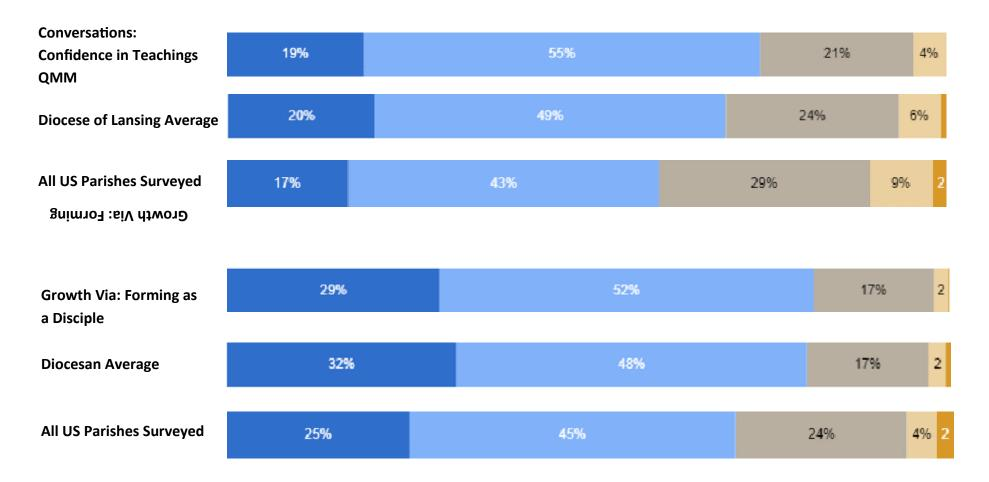
Strengths of Queen of the Miraculous

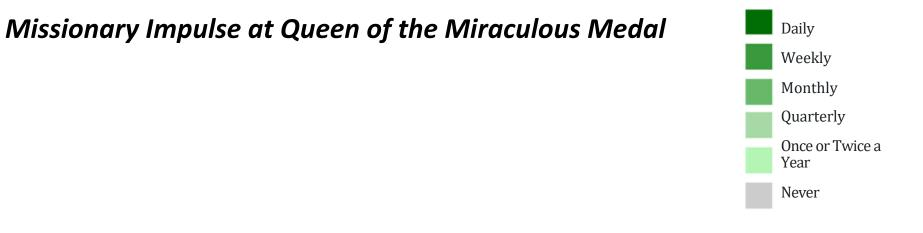


Would you recommend your Pastor? QMM	81%	15% 3%	
Diocese of Lansing Average:	63%	25%	7% 4% 2
All US Parishes Surveyed:	51%	29%	12% 5% <mark>4%</mark>
Belief: Eucharist is the Body/Blood of Christ QMM	76%		14% 3% 1 5%
Diocese of Lansing Average:	79%		12% 3% 4%
All US Parishes Surveyed:	71%	17	% 4% 1 <mark>2</mark> 5%



Opportunities For Queen of the Miraculous Medal





Frequency: Invited someone to parish activity	5% 6% 10%	47%	31%
Frequency: Invited someone to Mass	9% 6% 9%	42%	33%
Frequency: Invited Man to Priesthood	13%	85%	
Frequency: Invited another to religious life	1 14%	84%	
Frequency: Answered someone's spiritual question	1 6% 16%	18% 47%	13%
Frequency: Volunteered to serve someone	3% 13% 13%	16% 34%	22%

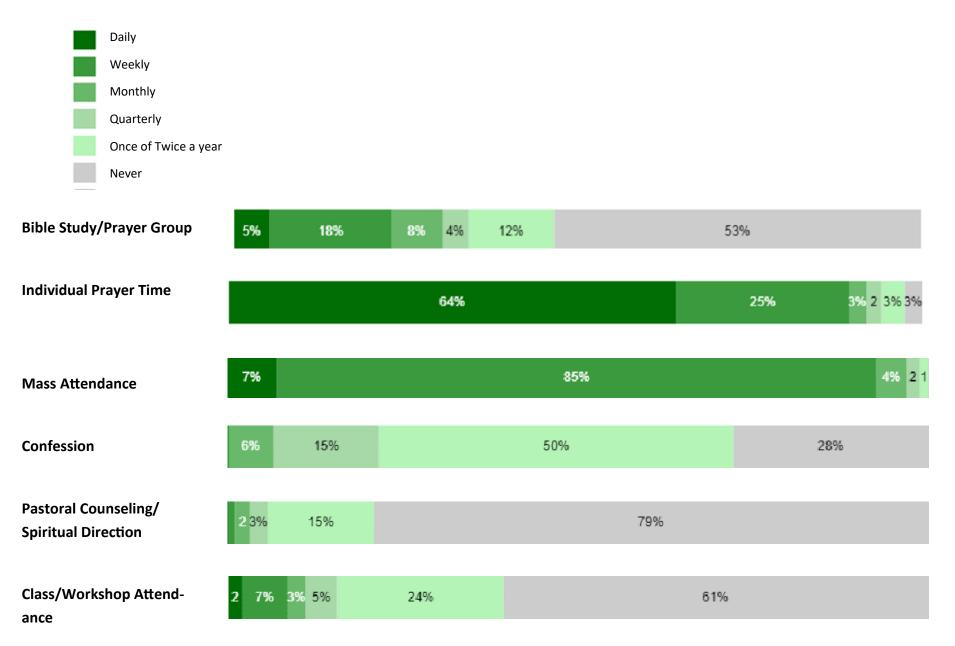
(Missionary Impulse Continued)

Frequency: Shared story of Jesus	3% 8%	11%	13%		38%		27%
Frequency: Shared personal story	1 5% 8%	12%		34%		39%	
Frequency: Prayed with someone	18%		19%	14%	12%	22%	15%
Frequency: Social event	3% 14%		23%		46%		15%

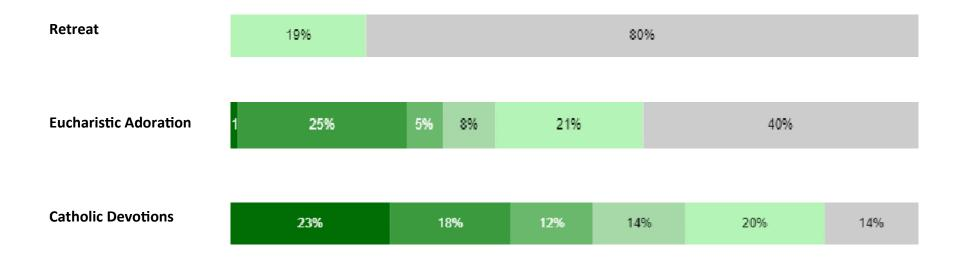
Spiritual Practices of Queen of the Miraculous Medal Parishioners

Pace of Spiritual 4% in period of rapid spiritual growth
Growth 38% growing steady, continued pace
36% growing in my faith, but would like to grow more than I am
14% content staying right where I am spiritually
7% stalled in my spiritual growth
1% in a period of spiritual decline
Catholic Journey 38 % My relationship with Jesus Christ is the most important relation-ship in my life
37% I have personally encountered Jesus Christ and am growing as a disciple
24% I practice my Catholic faith, but do not know Jesus personally like a friend
4% I consider myself Catholic, though faith is not a significant part of my life

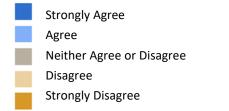
(Spiritual Practices Continued)



(Spiritual Practices Continued)

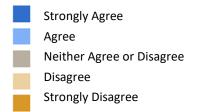


Sunday Experience at Queen of the Miraculous Medal



Growth through Mass	57%	36%	5% 2			
Community is welcoming	47%		42%		8% 2	
Music Deepens my partici- pation	41%		37%	14%	6%	2
Growth through preaching	59%		32%		6%	3%

Leadership Indicators at Queen of the Miraculous Medal



Community is involved in Decisions	18%	36%		37%	79	%
Financial Transparency		43%	44	\$%	10%	2
Opportunities to Serve	41%		48%		9%	2
Follow-up on involvement	25%		39%	31%		4%

(Leadership Indicators Continued)

